


Follow up of selected Auditor-General reports: September 2011 to June 2014

Report of the Auditor-General No. 10 of 2016–17



Audit objective

- Ascertain extent to which recommendations of selected reports were implemented
- Determine reasons for non-implementation



Audit approach

- Survey entities to 'self-assess' extent recommendations implemented
- Collect and review evidence
- Undertake limited additional testing
- Discuss findings with entities
- Moderate and revise results



Audit scope

The four reports selected were:

- Tourism Tasmania: is it effective? (2011)
- The assessment of land-use planning applications (2012)
- Hospital bed management and primary preventative health (2013)
- Teaching quality in public high schools (2014)



Audit scope

Tourism Tasmania: is it effective? • Tourism Tasmania 6 • Tasmanian Planning Commission The assessment of land-use • Break O'Day, Central Coast, Derwent Valley, Launceston 27 planning applications City, Meander Valley and Sorell Councils Hospital bed management and • Department of Health and Human Services 16 primary preventative health • Tasmanian Health Service Teaching quality in public high Department of Education schools





September, 2011

2011 report — background

- Assessed effectiveness of Tourism Tasmania regarding:
 - promotional campaigns and advertisements
 - implementation of planned strategies and initiatives
 - the *Discover Tasmania* website
- Focused on programs used to market Tasmania



2011 report — findings

- Strategy decisions based on available evidence √
- Strategies largely implemented √
- Planning lacked clear and measurable objectives ×
- Discover Tasmania website did not meet best practice design standards ×



2017 follow-up — what we found

- Overall implementation rate of 100% √
- Strategic intentions clearer √
- Campaign planning, implementation and monitoring more effective √
- Discover Tasmania website redesigned and improved √



Response received – Tourism Tasmania

- Campaign planning, strategic direction and redesign of Discover Tasmania website objectives of Tourism Tasmania Board
- Pleased with findings
- Continuing to strengthen business practices and appreciates findings and recommendations of Tasmanian Audit Office





March, 2012

2012 report — background

- Assessed performance of land-use planning application systems
- Aimed to provide benchmark for reform process underway since 2008
- Testing conducted at Tasmanian Planning Commission and six councils



2012 report — findings

- 15% development applications exceeded statutory limit ×
- Inconsistencies in counting of elapsed days ×
- Identified several areas for improvement ×
 - application processing and assessment systems
 - duplication of effort
 - electronic records management



2017 follow-up — what we found

- Overall implementation rate of 82% √
- Still issues regarding performance reporting and system data ×
- Considerable progress given ongoing changes to planning landscape in Tasmania √



Responses received

- Break O'Day Council
 - overall report balanced
 - applications that exceed statutory timeframes generally due to referral to Council (with extension of time agreed to)
- Central Coast Council
 - all recommendations considered fully implemented
 - one application assessment outside timeframe due to issues with information received





May, 2013

2013 report — background

- Considered more efficient use of existing facilities attainable by:
 - improving patient throughput responsibility of former Tasmanian Health Organisations, now Tasmanian Health Service (THS)
 - preventing chronic conditions leading to hospitalisation
 responsibility of Department of Health and Human
 Services (DHHS)



2013 report — findings

- Hospital occupancy rates varied widely ×
- Separate bed management systems X
- High average length of stay, relative stay index and rates of unplanned readmissions ×
- Substantial reductions in rates of hospital infections √
- Effective vaccination ✓
- No key performance indicators regarding patient throughput ×
- difficult to assess interventions and programs X



2017 follow-up — audit scope

- 2013 report contained 16 recommendations directed at DHHS
- Following changes to health system:
 - recommendations 1 to 9 became the responsibility of THS
 - recommendations 10 to 16 remained with DHHS

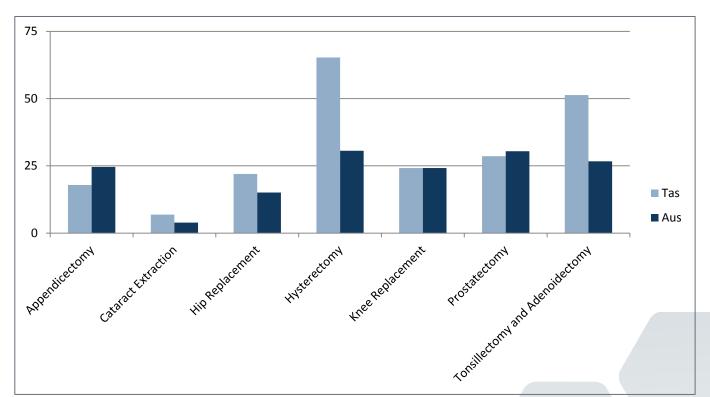


2017 follow-up — what we found

- THS achieved an implementation rate of 58% ×
- DHHS achieved an implementation rate of 94% √
- Overall implementation rate of 74% √
- Would have preferred higher implementation by THS
- Reasons for non-implementation discussed in management responses

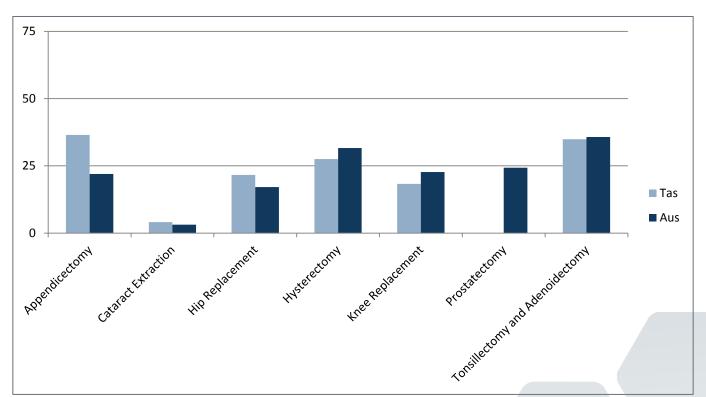


Testing example – Unplanned readmissions (2009–10)





Testing example – Unplanned readmissions (2014–15)





Responses received

- DHHS
 - requested minor amendment, which we agreed to
- THS
 - pleased to note reductions in relative stay index and unplanned readmissions
 - acknowledged value of review but stressed importance of recognising structural and strategic changes, including evidence of activity against current strategic goals
 - committed to pursuing recommendations that drive improved performance



June, 2014

2014 report — background

- Assessed quality of teaching in public high schools
- Reviewed teaching at selected high schools
- Reviewed registration, renewal and complaint procedures at Teachers Registration Board
- Examined data from 2007–08 to 2012–13



2014 report — findings

- Implementation of Tasmanian and Australian curricula demonstrated √
- Satisfaction levels monitored but no targets set ×
- Teachers had either full or provisional registration with Teachers Registration Board ✓
- Non-specialist teachers widely used ×
- Departmental guidance lacking ×

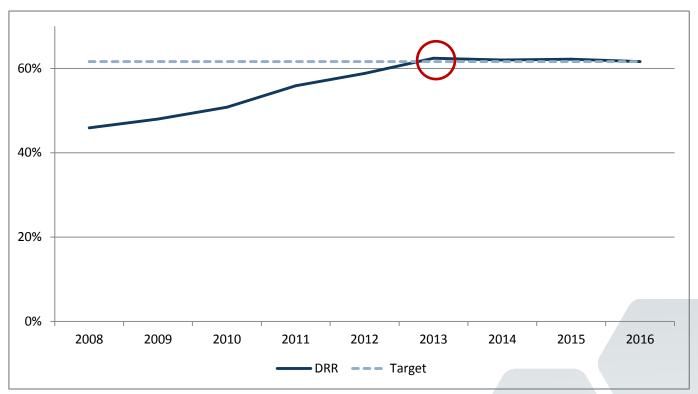


2017 follow-up — what we found

- 3 of the 7 recommendations fully implemented √
- Remaining 4 recommendations partially implemented
- Overall rate of implementation of 79% exceeded our benchmark √

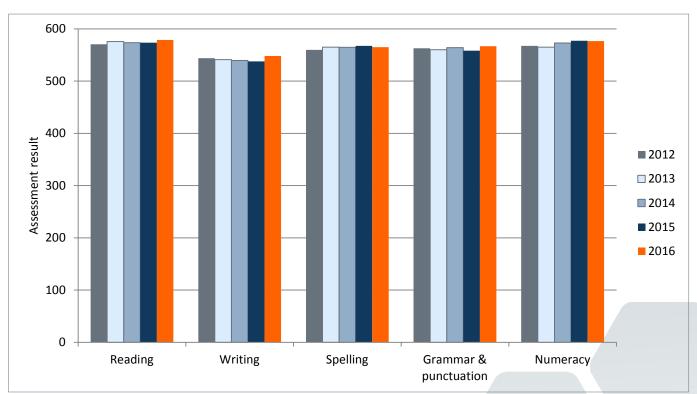


Testing example – Direct Retention Rate 2008–16





Additional testing example – NAPLAN





Response received – Department of Education

- Clarified rationale for Direct Retention Rate target (61.6%)
- Considered Recommendation 4 fully implemented
- Acknowledged Recommendation 5 not fully implemented but work ongoing
- Disagreed with rating for Recommendation 6
 - appointed regional Human Resource coordinators
 - currently progressing major workforce planning initiative



Current audits

June

September

October

 Gambling revenue and harm minimisation TasWater: benefits of formation Tasmanian prisons



Thank you Questions?

